SOUND F-6
SOUND WAYES

SPELLING

Take a peek inside the new

Sound Waves
Spelling Online
for Teachers

# Foundation Sample

We'll step you through a sample of the online teaching resources that support you to deliver explicit, systematic and engaging lessons.









## The evolution of Sound Waves Spelling

For more than two decades, the Sound Waves program has been a staple in Australian classrooms.

Firefly Education's team of linguistics experts and experienced teachers has spent years immersed in academic research and best practices for teaching spelling. Why? To ensure the new edition continues to meet the pedagogical and practical requirements of the modern classroom.

With this knowledge and experience – we're delighted to bring you the incredible, new **Sound Waves Spelling!** 

This new and improved edition provides everything teachers need to deliver explicit spelling lessons, with a particular focus on four key areas of instruction:

## phonemic awareness

the ability to work with phonemes

## synthetic phonics

phonics instruction that involves teaching phoneme-grapheme relationships

## morphology

knowledge of the meaningful parts of words: prefixes, suffixes, and Greek and Latin roots

## etymology

understanding of word origins and history





## How to set up your Sound Waves Spelling classroom

Sound Waves Spelling offers a comprehensive, effective and engaging resource suite for Foundation to Year 6. Setting up your classroom is as easy as 1, 2, 3!

## 1. Sound Waves Spelling Online for Teachers

Use the lesson guides and projectable slideshows (featuring videos and interactive tools) at *Sound Waves Spelling Online for Teachers* to teach systematic, explicit and engaging lessons.



#### 2. Student Books

Provide students with opportunities to practise and apply the concepts and skills taught in lessons using the *Sound Waves Spelling Student Books*.

The books are also available as printable pages.



#### 3. Additional resources

Support students' spelling during lessons and in everyday writing with teaching and student charts. Charts are available in *Foundation*, *Standard* or *Extended* versions.

Playing cards and A5 cards are also great for reinforcing phonemic awareness skills and helping students understand phoneme–grapheme relationships.



## When can I get my hands on the new edition?

Sound Waves Spelling will be ready for use in classrooms in 2022.

The student books, charts and cards are already available and *Sound Waves Spelling Online for Teachers* will be available in November.

Can't wait until November to get a sneak peek at what's online? Turn the page!



## How do I deliver a Sound Waves Spelling lesson?

The Foundation program consists of two phases. **Phase 1: Exploring Sounds** is taught in Term 1 and **Phase 2: Discovering Graphemes** is taught in Terms 2–4.

#### Phase 1 lessons

During this phase you teach a Focus Sound lesson each day to introduce students to the 43 sounds of Australian English.

#### Phase 2 lessons

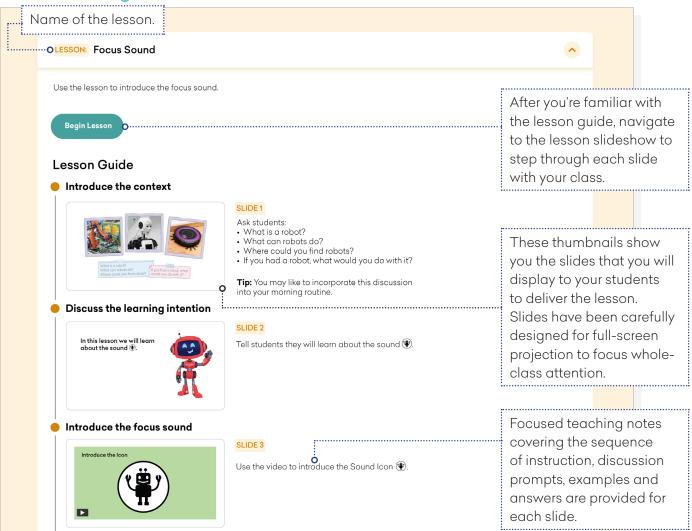
During this phase you teach two types of lessons for each unit:

- In Lesson 1 you revise the Focus Sound and introduce students to the focus grapheme/s and Focus Words.
- In Lesson 2 you teach Focus Concepts which include special words and sentence writing.

Use the lesson guides and projectable slideshows (featuring videos and interactive tools) at *Sound Waves Spelling Online for Teachers* to teach the lessons. After you have delivered each lesson, have students complete the corresponding *Student Book* activities.

## Teach the lesson







## Online lesson guide continued



#### SLIDE 4

Use the articulation video to introduce **(P)**. Ask students to practise saying **(P)**. Tell them to:

- make their tongues curl backwards like a wave
- make sure their mouths are open
- turn their voices on as this is a long, noisy sound.



#### SLIDE 5

Ask students to perform the  $\P$  Chant and Action along with the video.

#### Identify the focus sound



#### SLIDES 6-11

Say the picture name *rake*, emphasising **(P)**Ask students to repeat the picture name.
Continue with *rat*, *roof*, *rope*, *ring* and *rock*.



#### SLIDE 12

Ask students to find picture names that contain

(P) in the Focus Sound Search.

#### Play Segment, Blend and Select



#### SLIDE 13

As a class, use the interactive tool to practise segmenting and blending picture names. For each picture names:

- listen to the sounds, then repeat the sounds aloud, holding up a finger for each sound
- $2. \ \mbox{blend}$  the sounds to make the picture name
- 3. select the picture that matches the picture name.

#### Ocmplete the Student Book activities

Complete activities 1–2 on page 18 of the Student Book.

**Brainstorming** 



#### SLIDE 14

Read the instructions for activities 1–2 on page 18 of the Student Book. Direct students to complete the activities.

Lessons culminate with the Student Book activities where students can apply and consolidate their

learning.

Slides include interactive tools so you can effectively and easily model essential

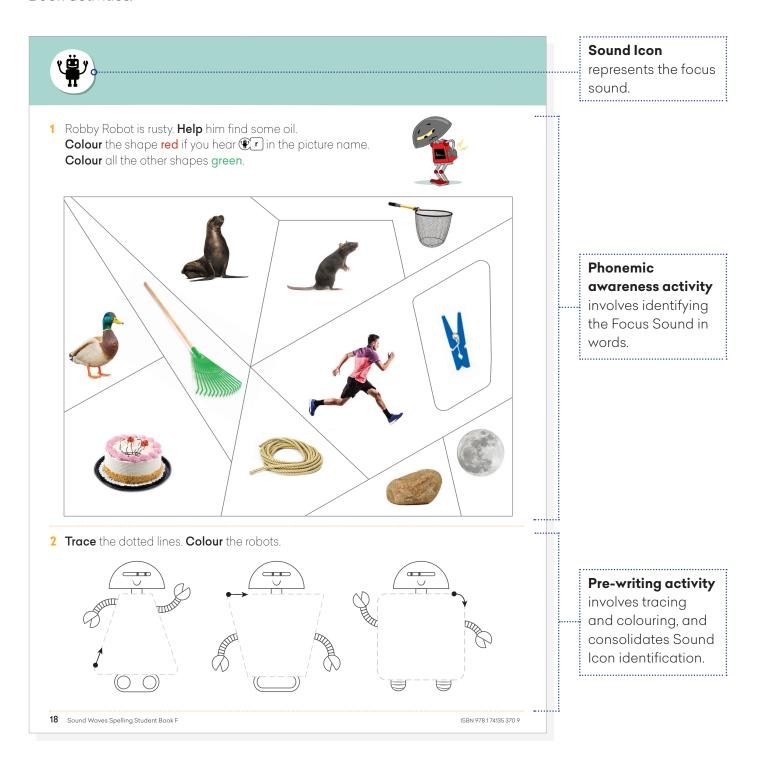
skills such as segmenting.

Throughout the day, brainstorm words that contain (\*\*) with students. Encourage students to include names. (This is an oral only activity.)



## Apply and consolidate Student Book activities

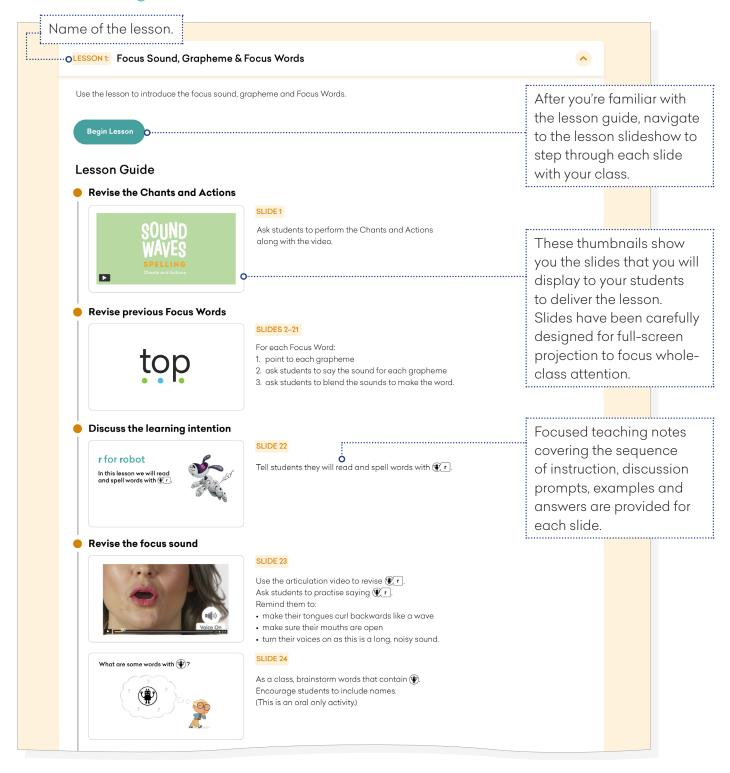
Once you have taught the lesson, students work with you to complete the corresponding *Student Book* activities.





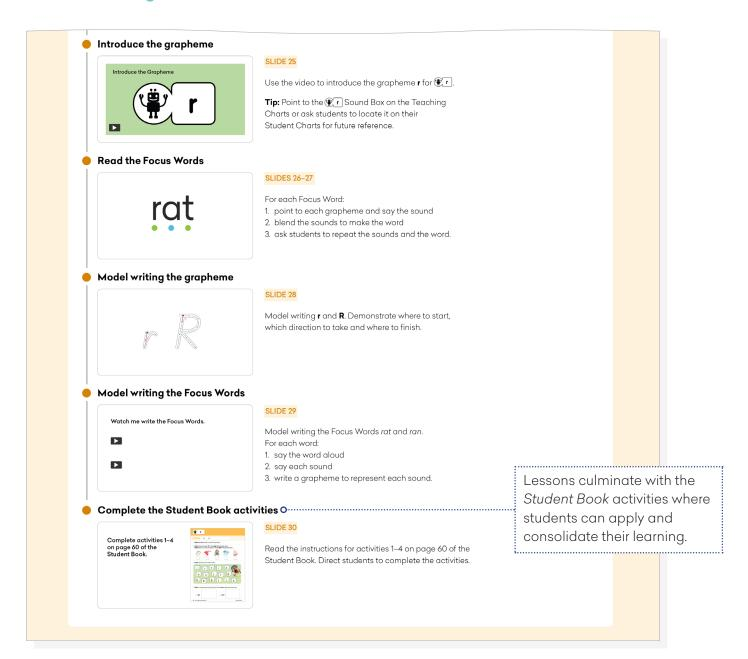
## **Teach the lesson**

Online lesson guide Foundation, Phase 2 🖫 🗖





## Online lesson guide continued

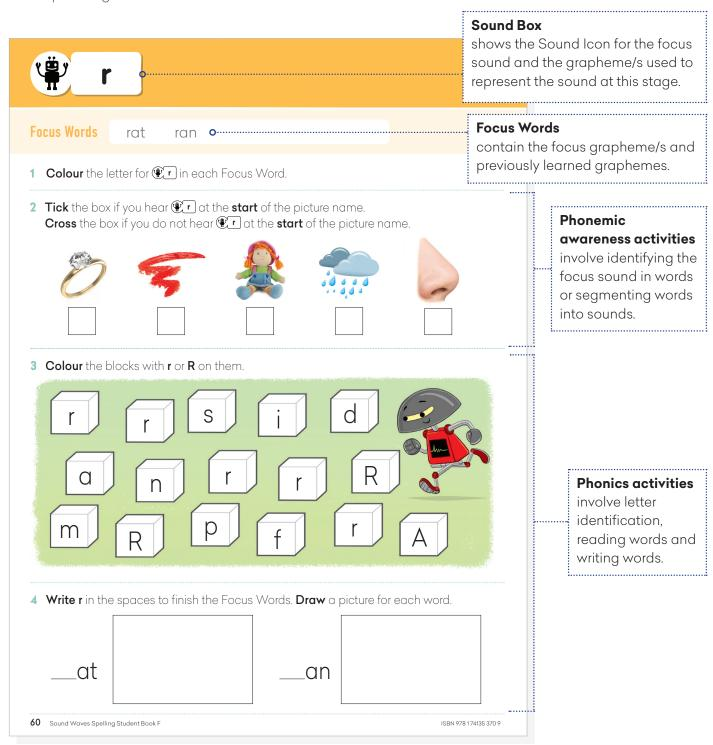




## **Apply and consolidate**

## **Student Book activities**

Once you have taught the lesson, students work with you to complete the corresponding *Student Book* activities.





## Here are the other online resources you will have at your fingertips!

In addition to the interactive slideshows and lesson guides within each unit, Sound Waves Spelling Online also includes a range of extra features.

### **Preparation and planning**

Provides you with important documents for the year, such as the Scope and Sequence, Helpful Hints, letters to parents and more.

#### **Unit overviews**

Information that relates to the unit as a whole, such as phoneme and grapheme tips, articulation information and videos, and a selection of Black Line Masters.

### Extra games and activities

Every unit includes a range of games and activities to help reinforce students' phonemic awareness skills and their understanding of phoneme–grapheme relationships.

These include:

- online games and tools
- offline games ideas to conduct with the whole class or small groups
- Extension Words with activity ideas
- Black Line Masters related to the unit.

## Assessment, diagnosis and remediation

Each year level includes dedicated assessment that allows you to monitor your students' progress.

- **Foundation Skills Checklist:** This end-of-term assessment allows you to monitor a student's ability to identify and use the phonemes and graphemes introduced in the Foundation program. It includes remediation activities to use where required.
- **Content Reviews (new):** Years 1–6 now include eight Content Reviews in each year level. These mid and end-of-term tests assess students' understanding of phonemegrapheme relationships and previously taught concepts. The reviews include singleword and sentence dictation, and Focus Concept activities.
- Spelling Diagnostic Test: This assessment is used in Years 1–6 and allows you
  to compare a student's general spelling ability against same-aged peers, as well
  as diagnose strengths and weaknesses for specific spelling concepts. It includes
  remediation activities to use where required.

## Complimentary access to the student site

Students can log in to the student site to access some of the *Sound Waves Spelling Online* resources such as videos and interactive tools.



## TAKE THE NEXT STEP IN YOUR SOUND WAVES SPELLING JOURNEY

#### VISIT WWW.FIREFLYEDUCATION.COM.AU TO:

#### Find out more about Sound Waves Spelling

Discover the features of the program, see the product range, download the Scope and Sequence document and more!

#### Take a closer look at the Student Books

View sample pages for every year level or order Inspection Copies to explore the entire contents of the books.

#### Book a professional development workshop

Let us show you how to get the most out of your Sound Waves Spelling resources. We offer virtual and in-school professional development workshops throughout Australia.

#### Speak with an education consultant

Want to speak to someone in the know? Our education consultants are all former classroom teachers and are only a phone call, email or visit away.

