


Take a peek inside the new

Sound Waves Spelling Online for Teachers

Year 3 Sample

We'll step you through a sample of the online teaching resources that support you to deliver explicit, systematic and engaging lessons.









The evolution of Sound Waves Spelling

For more than two decades, the Sound Waves program has been a staple in Australian classrooms.

Firefly Education's team of linguistics experts and experienced teachers has spent years immersed in academic research and best practices for teaching spelling. Why? To ensure the new edition continues to meet the pedagogical and practical requirements of the modern classroom.

With this knowledge and experience – we're delighted to bring you the incredible, new **Sound Waves Spelling!**

This new and improved edition provides everything teachers need to deliver explicit spelling lessons, with a particular focus on four key areas of instruction:

phonemic awareness

the ability to work with phonemes

synthetic phonics

phonics instruction that involves teaching phoneme-grapheme relationships

morphology

knowledge of the meaningful parts of words: prefixes, suffixes, and Greek and Latin roots

etymology

understanding of word origins and history





How to set up your Sound Waves Spelling classroom

Sound Waves Spelling offers a comprehensive, effective and engaging resource suite for Foundation to Year 6. Setting up your classroom is as easy as 1, 2, 3!

1. Sound Waves Spelling Online for Teachers

Use the lesson guides and projectable slideshows (featuring videos and interactive tools) at *Sound Waves Spelling Online for Teachers* to teach systematic, explicit and engaging lessons.



2. Student Books

Provide students with opportunities to practise and apply the concepts and skills taught in lessons using the *Sound Waves Spelling Student Books*.

The books are also available as printable pages.



3. Additional resources

Support students' spelling during lessons and in everyday writing with teaching and student charts. Charts are available in *Foundation*, *Standard* or *Extended* versions.

Playing cards and A5 cards are also great for reinforcing phonemic awareness skills and helping students understand phoneme–grapheme relationships.



When can I get my hands on the new edition?

Sound Waves Spelling will be ready for use in classrooms in 2022.

The student books, charts and cards are already available and *Sound Waves Spelling Online for Teachers* will be available in November.

Can't wait until November to get a sneak peek at what's online? Turn the page!



How do I deliver a Sound Waves Spelling lesson?

Each weekly unit contains a series of lessons:

Focus Phoneme, Grapheme/s & Focus Words lesson

In the first lesson of every week you introduce students to the focus phoneme, grapheme/s and Focus Words of the Sound Unit.

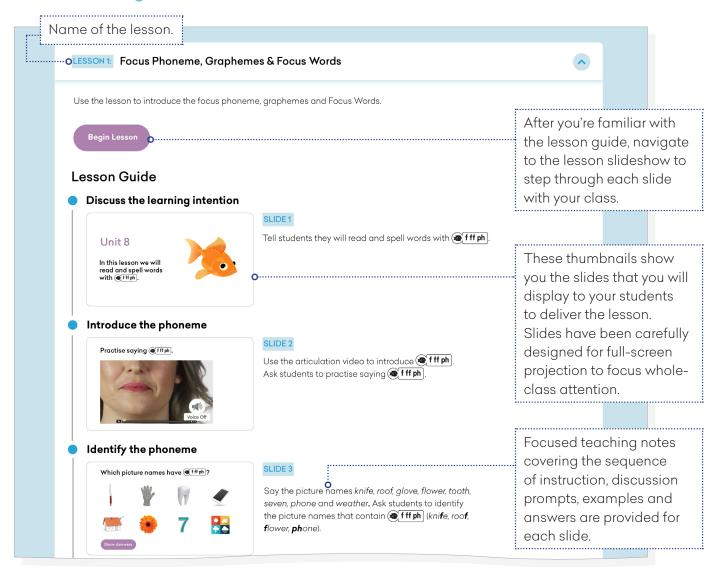
Focus Concept lessons

Throughout the rest of the week you teach students spelling and vocabulary concepts such as suffixes, homophones, and Greek and Latin roots.

Use the lesson guides and projectable slideshows (featuring videos and interactive tools) at *Sound Waves Spelling Online for Teachers* to teach the lessons. After you have delivered each lesson, have students complete the corresponding *Student Book* activities.

Teach the lesson

Online lesson guide Year 3, Unit 8 (fffph)





Online lesson guide continued

Introduce the graphemes

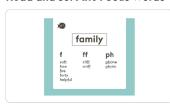


SLIDE 4

Use the video to introduce the most common graphemes used to represent \bigcirc fff ph.

Tip: Point to the **(a)** fff ph Sound Box on the Teaching Charts or ask students to locate it on their Student Charts for future reference.

Read and sort the Focus Words



SLIDE 5

As a class, use the interactive tool to sort the Focus Words. For each Focus Word, read the word, then ask students to sort the word according to the grapheme representing (a fff ph).

Play Find a Word



SLIDES 6-16

Ask students to find Focus Words that match the clues.

Model segmenting Focus Words



SLIDE 17

Use the interactive tool to model segmenting a selection of Focus Words. For each word:

- 1. say the word aloud
- 2. count the phonemes
- 3. assign a grapheme for each phoneme
- 4. highlight the grapheme/s for **fff ph**.

Complete the Student Book activities O



SLIDE 18

Direct students to complete activities 1–7 on page 20 of the Student Book.

Students may continue to work on these activities independently throughout the week.

Slides include interactive tools so you can effectively and easily model essential skills such as segmenting.

Lessons culminate with the *Student Book* activities where students can apply and consolidate their learning.

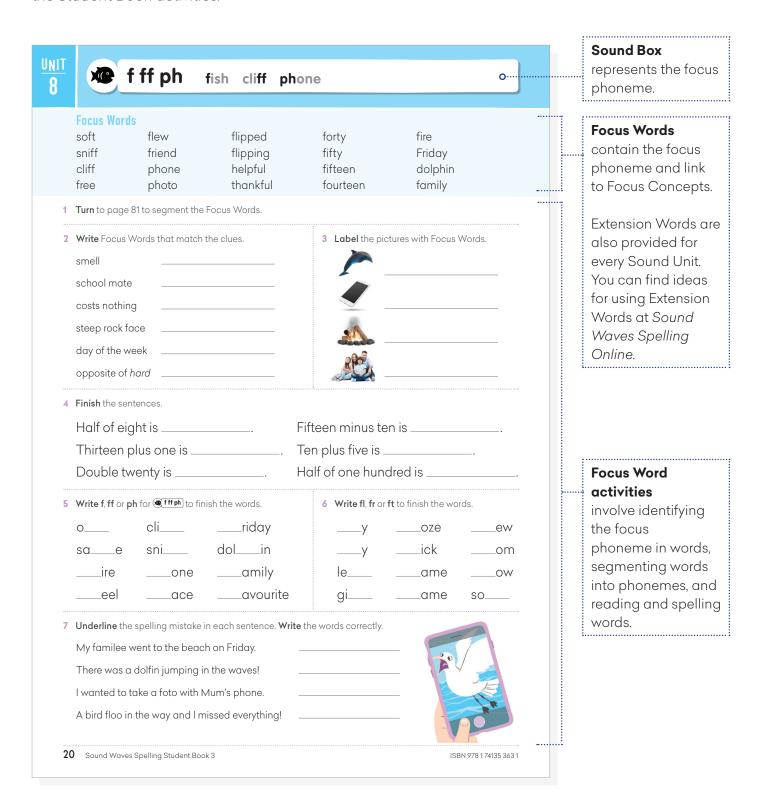
Weekly Brainstorming

Prepare a brainstorming chart to use throughout the week. Encourage students to suggest words, including names, that contain (a fffph) to add to the chart. List the words under the grapheme/s for (fffph) and highlight the grapheme/s representing (fffph).



Apply and consolidate Student Book activities

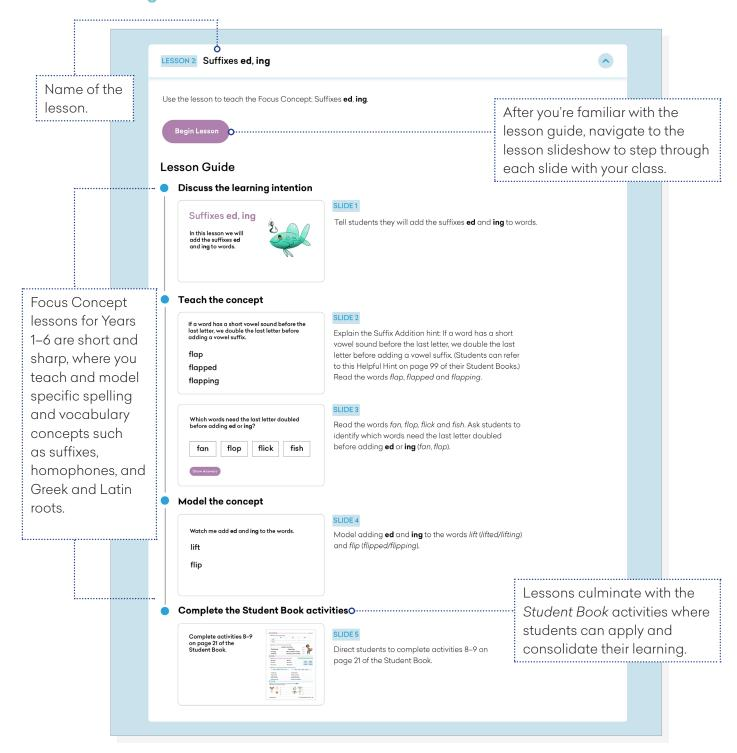
Once you have taught the lesson, students work with you to complete the *Student Book* activities.





Teach the lesson

Online lesson guide





Apply and consolidate Student Book activities

Once you have taught the lesson, students work with you to complete the associated *Student Book* activities.

Rewrite the words using e	d and ing .			
fli	ck	flip	flop	
ed				
ing				
Rewrite the words from th	e brackets using ed	or ing .	4	A
I myself to cool		l down.	[fan]	2
The birds are		heir wings.	[flap]	
I'm going w		my friend on Frid	ay. [fish]	
Aunty Faythe h		heavy crate of se	eds. [lift]	
Suffix ful				
10 Write the words from the I	oox to match the me	anings.	The suffix ful means <i>full</i>	of or having.
full of care	full o	fjoy	joyful	fearful
full of fear	full o	fhope	careful	thankful
full of power	of power full of th		hopeful	powerful
11 Rewrite the words adding	the suffix ful to mat	ch the examples.		
pain respect	colour play	help c	heer peace waste	!
a new puppy		a happy friend		
using manners		_ throwing out foo	d	
a field of flowers		washing the dish	ies	
stubbing your toe		relaxing in a quie	et park	
Challenge				
Write the animal names in al		the names have fff ph	D.	
	ar spennig.	-00		
			1	
3.		The state of the s	3.	
0.			5	

Focus Concept activities

These activities correspond with the lesson: Suffixes **ed, ing**.



Here are the other online resources you will have at your fingertips!

In addition to the interactive slideshows and lesson guides within each unit, Sound Waves Spelling Online also includes a range of extra features.

Preparation and planning

Provides you with important documents for the year, such as the Scope and Sequence, Helpful Hints, letters to parents and more.

Unit overviews

Information that relates to the unit as a whole, such as phoneme and grapheme tips, articulation information and videos, and a selection of Black Line Masters.

Extra games and activities

Every unit includes a range of games and activities to help reinforce students' phonemic awareness skills and their understanding of phoneme–grapheme relationships.

These include:

- online games and tools
- offline games ideas to conduct with the whole class or small groups
- Extension Words with activity ideas
- Black Line Masters related to the unit.

Assessment, diagnosis and remediation

Each year level includes dedicated assessment that allows you to monitor your students' progress.

- **Foundation Skills Checklist:** This end-of-term assessment allows you to monitor a student's ability to identify and use the phonemes and graphemes introduced in the Foundation program. It includes remediation activities to use where required.
- **Content Reviews (new):** Years 1–6 now include eight Content Reviews in each year level. These mid and end-of-term tests assess students' understanding of phonemegrapheme relationships and previously taught concepts. The reviews include singleword and sentence dictation, and Focus Concept activities.
- **Spelling Diagnostic Test:** This assessment is used in Years 1–6 and allows you to compare a student's general spelling ability against same-aged peers, as well as diagnose strengths and weaknesses for specific spelling concepts. It includes remediation activities to use where required.

Complimentary access to the student site

Students can log in to the student site to access some of the *Sound Waves Spelling Online* resources such as videos and interactive tools.



TAKE THE NEXT STEP IN YOUR SOUND WAVES SPELLING JOURNEY

VISIT WWW.FIREFLYEDUCATION.COM.AU TO:

Find out more about Sound Waves Spelling

Discover the features of the program, see the product range, download the Scope and Sequence document and more!

Take a closer look at the Student Books

View sample pages for every year level or order Inspection Copies to explore the entire contents of the books.

Book a professional development workshop

Let us show you how to get the most out of your Sound Waves Spelling resources. We offer virtual and in-school professional development workshops throughout Australia.

Speak with an education consultant

Want to speak to someone in the know? Our education consultants are all former classroom teachers and are only a phone call, email or visit away.

