SOUND WAYES

F--6

A guide to Sound Waves Online

teaching resources

Access a free trial

Use this guide in conjunction with a free trial to explore the Sound Waves Online resources firsthand.



How to use Sound Waves

Sound Waves offers a comprehensive, effective and engaging resource suite for Foundation to Year 6. Setting up your classroom is easy!



Decodable Readers

The **Decodable Readers** provide students with targeted reading practice of phoneme–grapheme relationships and are available in three levels of difficulty: support, core and extended.



Student Books

The **Student Books** provide students with opportunities to practise and apply the knowledge and skills taught in **Sound Waves Online** lessons.



Extra resources

A variety of extra resources, such as charts and cards, are available to provide ongoing support for students' reading and spelling.



View the Scope and Sequence

Sound Waves follows a thorough and logical scope and sequence.

Before diving in to *Sound Waves Online*, download the <u>Scope and Sequence</u> to get a snapshot of everything Sound Waves covers.



View Scope and Sequence

About Sound Waves Online

Welcome to the online teaching resources! Access includes every year level (Foundation to Year 6).

Each year level contains a series of units packed with explicit lesson guides, projectable slideshows and more!

In this guide, we'll show you **Year 3, Unit 8** (fff ph), but you can follow along with any year level. Simply <u>log in</u>, select a year level and choose a unit to start exploring.



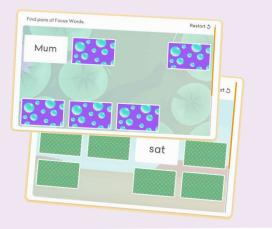
Don't have access yet? Sign up for a free trial.

•••	• •	onl	ine.fireflyeduco	tion.com.au	G		÷	0
SOUND WAVES						Choose Class 🗸	Help	Account
			SOUND	WAVES				
🗂 Preparation and Planning 🖹 Black Line Masters 📑 Assessment 🕜 Teacher Support						🙁 My Classroom >		
Foundation	1 Foundation 2	Year1	Year 2	Year 3	Year 4	Year 5	Year 6	
Sound Units								
TERM1 W	eeks 1–9	TERM 2 Weeks 1-9		TERM 3 Weeks 1-9		TERM 4 Weeks 1-9		
Unit 1 Gett	Unit 1 Getting Started			Unit 19 🔌 oa o_e ow o		Unit 28 🕑 yu		
Unit 2 🗨	dd	Unit 11 ਦ 💶		Unit 20 🛞 PPP		Unit 29 🗶 oo ew ue u_e u		
Unit 3 🌒	Unit 3 🍋			Unit 20 👻 rowr		Unit 30 @ z zz s se		
Unit 4 (kcqckxch		Unit 12 🛞 jg ge dge		Unit 21 🕷 ar a		Unit 30 @ssi		
Unit 5 😧 eea		Unit 13 (@(ai ay a_e a)		Unit 22 💰 s ss se ce x c		Unit 31 💽 ou ow		
Unit 6 Sadd		Unit 14 🕲 💷		Unit 23 (girurorer)		- Unit 32 @chitch		
Unit 7 🞯 İ		Unit 15 🏽 (ee e ea y ey)		Unit 24 🛞 🖽		Unit 32 @ sh ch ti ci		
Unit 8 👁 f	Unit 8 @ fffph >			Unit 25 👩 or ore a aw au		Unit 33 😨 👽 🖬		
Unit 9 🥥	٩	Unit 17 🔍 i.e y igh i ie		Unit 26 🔍 🛛 🕶		Unit 33 Reer ear		
		Unit 18 @_n nn kn		Unit 26 🛞 w wh u		Unit 34 🕲 🖿		
		Unit 18 (Singn		Unit 27 🔍 🚾 u		Unit 34 🕥 🎁		
						Unit 35 🏵 air are		
						Unit 36 🎚 erarora ei ou		

How is Foundation different?

The Foundation program has a two-phase structure which sets it apart from Years 1 to 6. *Phase 1: Exploring Sounds* is taught in Term 1 and *Phase 2: Discovering Graphemes* is taught in Terms 2–4. Some features within Foundation differ from other year levels.

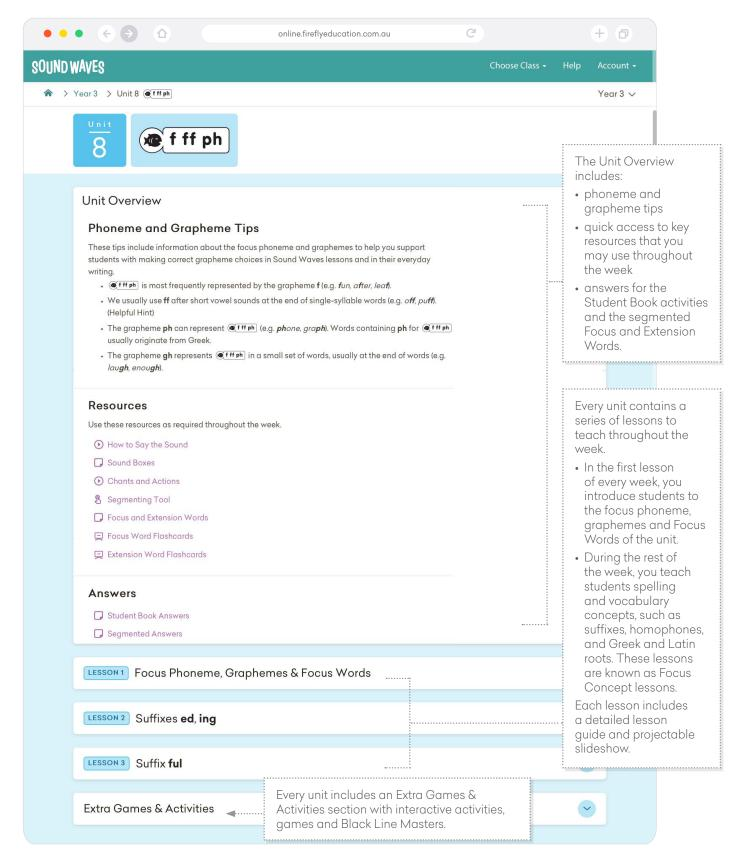
If you teach Foundation, be sure to explore a unit from each of the two phases. You'll find some cool features specific to Foundation, such as the interactive tools to play Segment, Blend and Make and Memory.



Let's look at a Unit Overview

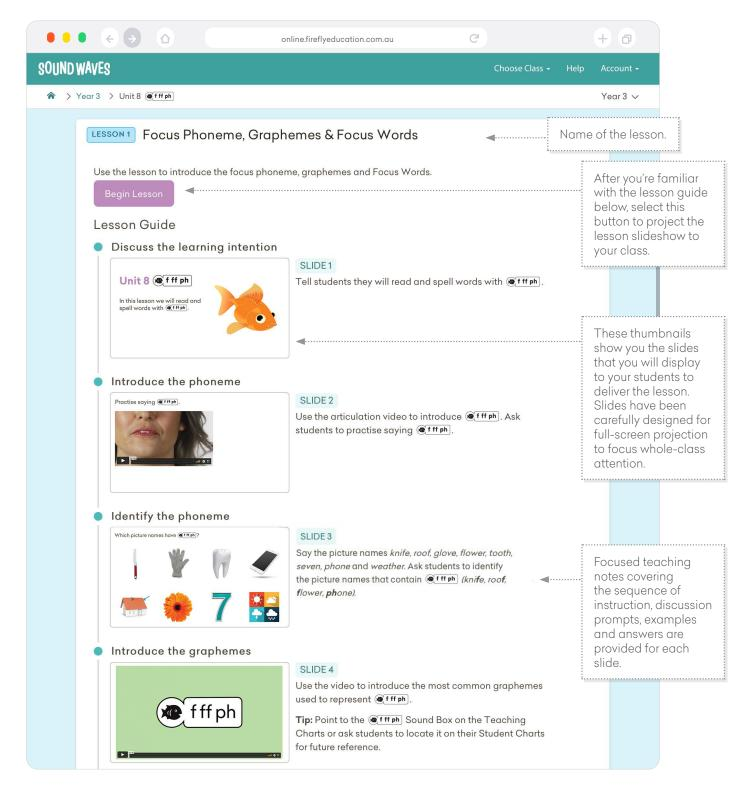
Year 3, Unit 8 @fffph

After you've selected a unit, open the Unit Overview to access helpful tips and resources such as videos, interactive tools and answers.

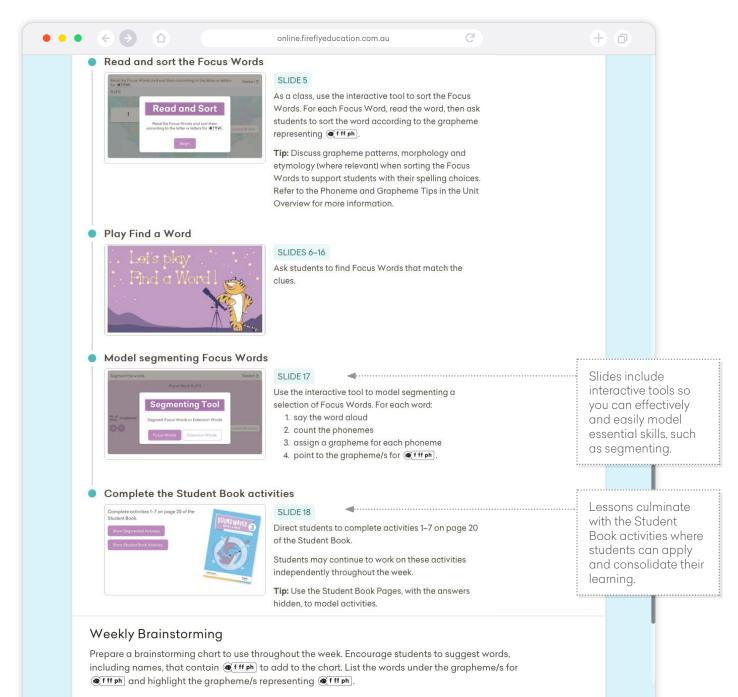


Let's look at a Focus Phoneme, Graphemes & Focus Words lesson

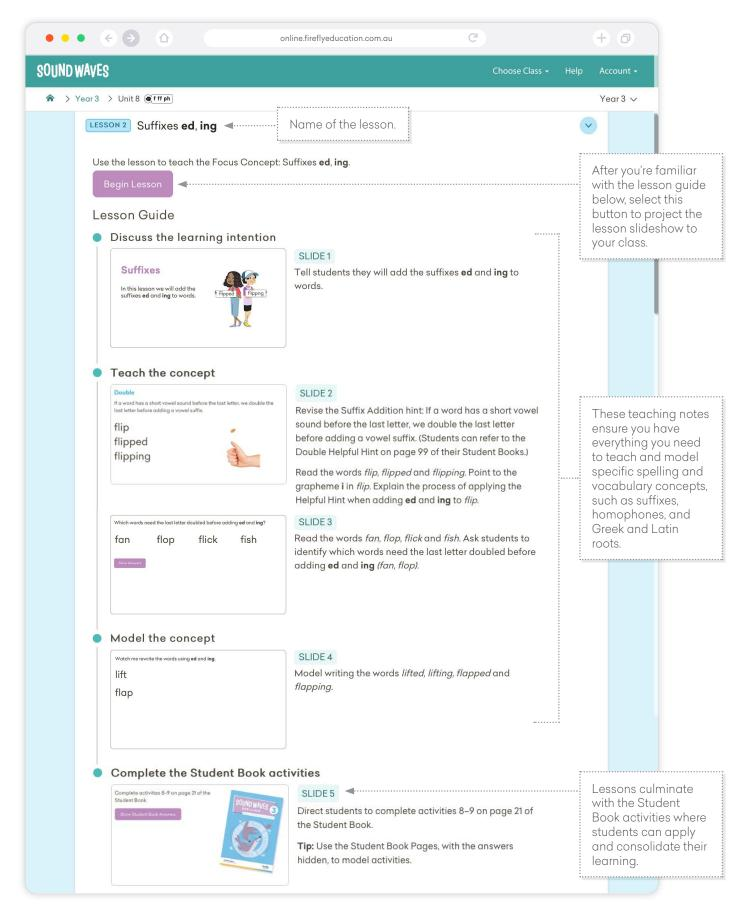
Read the lesson guide, then take a peek at the lesson slideshow to watch the videos and try out the interactive tools.



Focus Phoneme, Graphemes & Focus Words lesson continued ...



Let's look at a Focus Concept lesson



Concept lessons in that unit. Student Book firefly Focus Words contain the focus phoneme and Sound Box link to Focus Concepts. contains the Sound Extension Words are also provided Icon and the most for every Sound Unit. You can find common graphemes Focus Concept activities ideas for using Extension Words in are clearly labelled to match used to represent the focus phoneme. the Prep and Planning section. the corresponding lesson. UNIT f ff ph fish cliff phone Suffixes ed, ing ★ Hint 9 8 Rewrite the words using ed and ing. flop flick flip soft flew flipped forty ed sniff friend flipping fifty Friday cliff helpful fifteen dolphin phone ing free photo thankful fourteen family 9 Rewrite the words from the brackets using ed or ing. 1 Turn to page 81 to segment the Focus Words __ myself to cool down. 2 Write Focus Words that match the clues. 3 Label the pictures with Focus Words. The birds are ____ _____ their wings. [flap] smell I'm going ____ _____ with my friend on Friday. [fish] school mate Aunty Fay ____ _____ the heavy crate of seeds. [lift] costs nothing Suffix ful steep rock face The suffix **ful** means full of or ha 10 Write the words from the box to match the meanings. day of the week full of care _ full of joy opposite of hard fearful joyful full of fear ____ _____ full of hope __ careful thankful 4 Finish the sentences _____ full of thanks _ hopeful powerful full of power ____ Half of eight is Fifteen minus ten is 11 Rewrite the words adding the suffix ful to match the examples. Thirteen plus one is ____ Ten plus five is pain respect colour play help cheer peace waste Double twenty is ____ Half of one hundred is ____ a new puppy a happy friend 5 Write f, ff or ph for @fffph to finish the words. 6 Write fl, fr or ft to finish the words. using manners throwing out food o____ cli___ ____riday ___у ___oze _ew a field of flowers washing the dishes sni____ dol____in ____ick sa___e ____у ____om stubbing your toe _ _____ relaxing in a quiet park ____amilv le____ ire ___one ame ____OW ____ace eel avourite gi____ ame SO Write the animal names in alphabetical order. All the names have @fffph. Use a dictionary to check your spelling. 7 Underline the spelling mistake in each sentence. Write the words correctly. My familee went to the beach on Friday. There was a dolfin jumping in the waves! I wanted to take a foto with Mum's phone. A bird floo in the way and I missed everything! 21 20 Sound Waves Student Book 3 ISBN 9781741353631 ISBN 9781741353631 Sound Waves Student Book 3 Focus Word activities Challenge involve identifying the focus phoneme in is an engaging activity words, segmenting words into phonemes,

workbook or as printable pages. Generally, the first page in every unit relates to the Focus Phoneme, Graphemes & Focus Words lesson, and the second page relates to the two or more Focus

Once you have taught each lesson, students work with you to complete the associated Student Book activities. Student Books are available as a physical

Let's look at a Student Book spread

Sound Waves Online Trial Guide F-6

and reading and spelling words.





for fast finishers.

But wait, there's more!

There's even more to Sound Waves Online than lesson guides and projectable slideshows. Let's have a look!

Preparation and planning

Important documents for the year, such as the <u>Scope and Sequence</u>, a collation of all of the Helpful Hints in one handy place, letters to parents and more.

Assessment and remediation

Each year level includes dedicated assessment that allows you to monitor your students' progress.

Foundation Skills Checklist: Use the checklist to assess students' ability to identify and use the sounds and graphemes introduced in the Foundation program. Use the remediation resources to provide targeted remediation where required.

Spelling Diagnostic Test and Remediation Pack: Use the test to diagnose students' strengths and weaknesses with specific spelling concepts. Use the remediation resources to provide targeted remediation where required.

Content Reviews: Use these reviews to assess students' understanding of phonemegrapheme relationships and previously taught Focus Concepts.

Black Line Masters

Printable games, templates and worksheets are available in every unit and are also conveniently collated in the *Black Line Masters* section where you can download bundles in bulk! There are art templates for each phoneme, match up activities, colourful board games, segmenting sheets for Focus Words and Extension Words, and more.

Extra games and activities

Every unit includes a range of games and activities to help reinforce students' phonemic awareness skills and their understanding of phoneme-grapheme relationships.

These include:

- interactive activities
- games to conduct with the whole class or small groups
- activities featuring Extension Words
- Black Line Masters related to the unit.

Complimentary access to the student site

Students can log in to the student site to access some of the *Sound Waves Online* resources, such as videos and interactive tools.





TAKE THE NEXT STEP IN YOUR SOUND WAVES JOURNEY

VISIT WWW.FIREFLYEDUCATION.COM.AU TO:

Find out more about Sound Waves

Discover the features of the program, see the product range, download the Scope and Sequence document and more!

Take a closer look at the Student Books

View sample pages for every year level or order Inspection Copies to explore the entire contents of the books.

Book a professional development workshop

Let us show you how to get the most out of your Sound Waves resources. We offer virtual and in-school professional development workshops throughout Australia.

Speak with an education consultant

Want to speak to someone in the know? Our education consultants are all former classroom teachers and are only a phone call, email or visit away.

